#### DAILY GENERATION AVAILABILITY REPORT

LUMA is not responsible for generation and is providing this report as part of service to our customers. The report shows the availability generation as reported daily by each generator.

### 4/1/2025

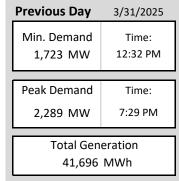
## **Projected System Availability and Reserves**



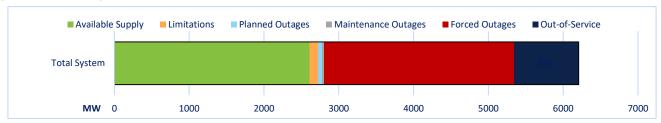




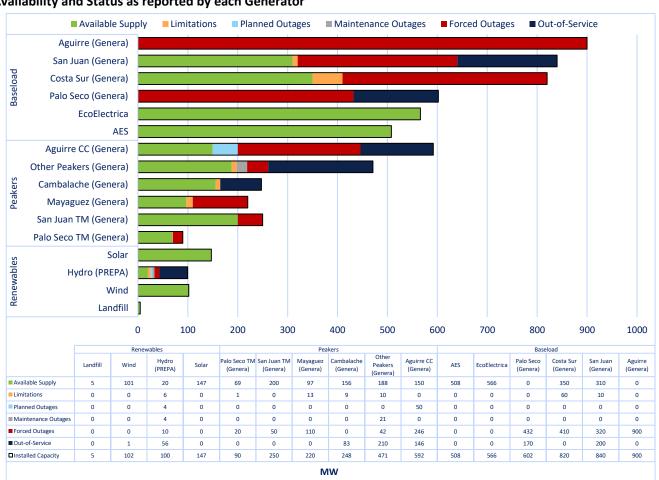
\*allunits are shown in MW



# **System Availability and Status**



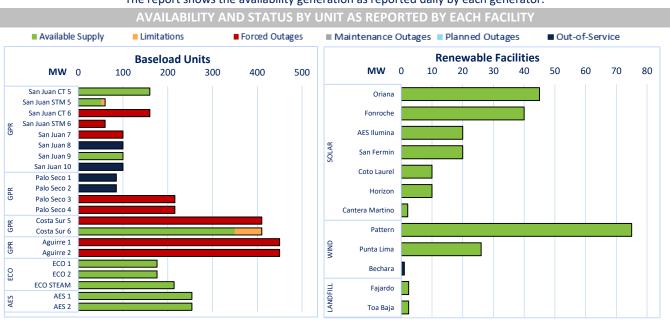
### Availability and Status as reported by each Generator

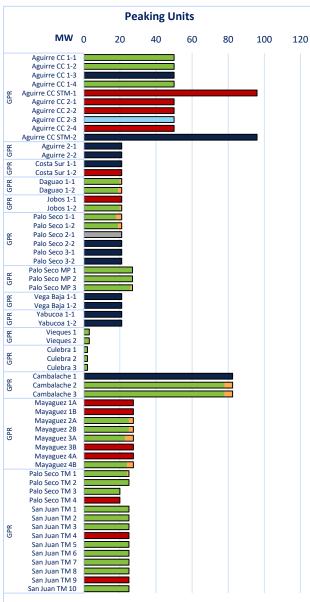


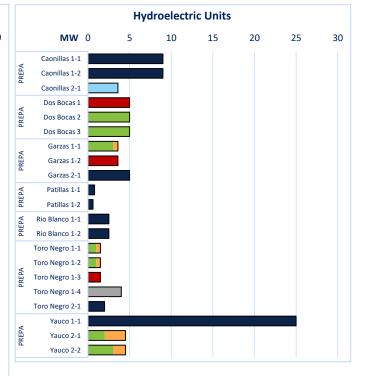
#### DAILY GENERATION AVAILABILITY REPORT

LUMA is not responsible for generation and is providing this report as part of service to our customers.

The report shows the availability generation as reported daily by each generator.







### DAILY GENERATION AVAILABILITY REPORT

LUMA is not responsible for generation and is providing this report as part of service to our customers.

The report shows the availability generation as reported daily by each generator.

### **PLANNED AND MAINTENANCE OUTAGES**

Baseload Units												
Month	J	F	М	A	M	age ■C	J	A A	S	0	N	D
San Juan STM 5												
San Juan CT 6												
San Juan STM 6												
San Juan 7												
San Juan 8												
San Juan 9												
	1											
	1											
Aguirre 2												
ECO 1	1											
ECO 2												
ECO STEAM												
AES 1												
AES 2	]											
Month	J	F	M	■ Scl	heduled Out M	age ■C	outage Exter J	nsion A	S	0	N	D
Cambalache 3	B											
Mayaguez 1B												
Mayaguez 2A												
Mayaguez 2B	3											
Mayaguez 2B Mayaguez 3A	3											
Mayaguez 2B	3 A 3											
A	San Juan CT 5 an Juan STM 5 San Juan STM 6 San Juan STM 6 San Juan STM 6 San Juan 7 San Juan 8 San Juan 9 San Juan 10 Palo Seco 1 Palo Seco 2 Palo Seco 3 Palo Seco 4 Costa Sur 5 Costa Sur 6 Aguirre 1 Aguirre 2 ECO 1 ECO 2 ECO STEAM AES 1 AES 2  Month  Aguirre CC 1-2 Aguirre CC 1-2 Aguirre CC 2-2 Aguirre CC 3-3 Aguirre CC 2-2 Cambalache 1 Cambalache 2 Cambalache 2 Cambalache 3 Mayaguez 14	San Juan CT 5 an Juan STM 5 San Juan STM 6 San Juan STM 6 San Juan 8 San Juan 9 San Juan 10 Palo Seco 1 Palo Seco 2 Palo Seco 3 Palo Seco 4 Costa Sur 5 Costa Sur 6 Aguirre 1 Aguirre 2 ECO 1 ECO 2 ECO STEAM AES 1 AES 2  Month  Month  J  Aguirre CC 1-1 Aguirre CC 1-2 Aguirre CC 1-3 Aguirre CC 1-4 Aguirre CC 2-1 Aguirre CC 2-1 Aguirre CC 2-1 Aguirre CC 2-2 Aguirre CC 2-3 Aguirre CC 2-4 Aguirre CC 2-4 Aguirre CC 3-4 Aguire CC 3-4 Aguirre CC 3-4 Aguirre CC 3-4 Aguirre CC 3-4 Aguirre CC	San Juan CT 5 an Juan STM 5 San Juan CT 6 an Juan STM 6 San Juan T 6 San Juan 7 San Juan 8 San Juan 9 San Juan 10 Palo Seco 1 Palo Seco 2 Palo Seco 3 Palo Seco 4 Costa Sur 5 Costa Sur 6 Aguirre 1 Aguirre 2 ECO 1 ECO 2 ECO STEAM AES 1 AES 2  Month  Aguirre CC 1-1 Aguirre CC 1-2 Aguirre CC 1-3 Aguirre CC 1-4 Aguirre CC 2-4 Aguirre CC 2-1 Aguirre CC 2-2 Aguirre CC 2-3 Aguirre CC 2-4 Aguire CC	San Juan CT 5 an Juan STM 5 San Juan CT 6 an Juan STM 6 San Juan TM 6 San Juan 7 San Juan 8 San Juan 9 San Juan 10 Palo Seco 1 Palo Seco 2 Palo Seco 3 Palo Seco 4 Costa Sur 5 Costa Sur 6 Aguirre 1 Aguirre 2 ECO 1 ECO 2 ECO STEAM AES 1 AES 2  Month  Month  Aguirre CC 1-1 Aguirre CC 1-2 Aguirre CC 1-3 Aguirre CC 2-1 Aguirre CC 2-1 Aguirre CC 2-1 Aguirre CC 2-2 Aguirre CC 2-3 Aguirre CC 2-4 Aguirre CC 3-4 Aguirre CC 2-4 Aguirre CC 3-4 Aguirre CC 2-4 Aguirre CC 3-4 Aguirre CC 2-4 Aguirre CC 2-4 Aguirre CC 3-4 Aguire CC 3-4 Aguirre CC 3-4 Aguire	Month  San Juan CT 5 an Juan STM 5 San Juan STM 6 San Juan 7 San Juan 8 San Juan 9 San Juan 10 Palo Seco 1 Palo Seco 2 Palo Seco 3 Palo Seco 4 Costa Sur 5 Costa Sur 6 Aguirre 1 Aguirre 2 ECO 1 ECO 2 ECO STEAM AES 1 AES 2  Month  Aguirre CC 1-1 Aguirre CC 1-3 Aguirre CC 1-3 Aguirre CC 2-1 Aguirre CC 2-1 Aguirre CC 2-1 Aguirre CC 2-2 Aguirre CC 2-3 Aguirre CC 2-3 Aguirre CC 2-4 Aguirre CC 2-4 Aguirre CC 2-4 Aguirre CC 2-4 Aguirre CC 2-5 Aguirre CC 2-4 Aguirre CC 3-1 Aguirre CC 2-4 Aguirre CC 2-4 Aguirre CC 2-4 Aguirre CC 2-4 Aguirre CC 3-1 Aguirre CC 2-4 Aguirre CC 3-1 Aguirre CC 2-4 Aguirre CC 3-1 Ag	Month J F M A M  San Juan CT 5 an Juan STM 5 San Juan STM 6 San Juan 7 San Juan 8 San Juan 9 San Juan 10 Palo Seco 2 Palo Seco 3 Palo Seco 4 Costa Sur 5 Costa Sur 6 Aguirre 1 Aguirre 2 ECO 1 ECO 2 ECO STEAM AES 1 AES 2  Pea Scheduled Out Aguirre CC 1-1 Aguirre CC 1-2 Aguirre CC 1-3 Aguirre CC 1-4 Aguirre CC 2-1 Aguirre CC 2-1 Aguirre CC 2-1 Aguirre CC 2-2 Aguirre CC 2-3 Aguirre CC 2-4 Aguirre CC 2-5 Cambalache 1 Cambalache 2 Cambalache 3 Mayaguez 1A	Month J F M A M J  San Juan CT 5 an Juan STM 5 San Juan CT 6 an Juan STM 6 San Juan 7 San Juan 8 San Juan 9 San Juan 10 Palo Seco 1 Palo Seco 2 Palo Seco 3 Palo Seco 4 Costa Sur 5 Costa Sur 6 Aguirre 1 Aguirre 2 ECO 1 ECO 2 ECO STEAM AES 1 AES 2  Month J F M A M J  Aguirre CC 1-1 Aguirre CC 1-1 Aguirre CC 1-2 Aguirre CC 1-3 Aguirre CC 1-4 Inguirre CC 3-1 Aguirre CC 2-1 Aguirre CC 2-1 Aguirre CC 2-1 Aguirre CC 2-1 Aguirre CC 2-2 Aguirre CC 2-3 Aguirre CC 2-4 Inguirre CC 3-4	Month J F M A M J J  San Juan CT 5 an Juan STM 5 San Juan CT 6 an Juan STM 6 San Juan 7 San Juan 8 San Juan 9 San Juan 10 Palo Seco 1 Palo Seco 2 Palo Seco 3 Palo Seco 4 Costa Sur 5 Costa Sur 6 Aguirre 1 Aguirre 2 ECO 1 ECO 2 ECO STEAM AES 1 AES 2  Month J F M A M J J  Aguirre CC 1-1 Aguirre CC 1-2 Aguirre CC 1-3 Aguirre CC 1-4 Aguirre CC 1-1 Aguirre CC 1-1 Aguirre CC 1-1 Aguirre CC 2-2 Aguirre CC 2-3 Aguirre CC 2-3 Aguirre CC 2-4 Aguirre CC 2-5 Cambalache 1 Cambalache 2 Cambalache 3 Mayaguez 1A	San Juan CT 5 an Juan CT 5 San Juan CT 6 an Juan STM 6 San Juan 7 San Juan 8 San Juan 9 San Juan 10 Palo Seco 1 Palo Seco 2 Palo Seco 3 Palo Seco 4 Costa Sur 5 Costa Sur 6 Aguirre 2 ECO 1 ECO 2 ECO STEAM AES 1 AES 2   Peaking Units  Scheduled Outage Outage Extension  Month  Month  F  M  A  M  J  A  A  A  A  A  A  A  A  A  A  A  A	Month         J         F         M         A         M         J         J         A         S           San Juan CT 5         an Juan STM 5         San Juan 7         San Juan 7         San Juan 7         San Juan 8         San Juan 9         San Juan 10         Palo Seco 1         Palo Seco 2         Palo Seco 2         Palo Seco 3         Palo Seco 4         Aguirre 1         Aguirre 2         ECO 1         ECO 2         ECO 2         ECO 3TEAM         A ES 1         A ES 1         A ES 2         A M         J         J         A         S           Aguirre CC -14         Aguirre CC -24         Aguirre	Month J F M A M J J J A S O  San Juan CT S an Juan S San Juan CT 6 San Juan S S San Juan CT 6 San Juan S S S S S S S S S S S S S S S S S S S	Month J F M A M J J A S O N  San Juan CTS an Juan TS San Juan CT 6 an Juan STM 6 San Juan T 7 San Juan T 7 San Juan 10 Palo Seco 1 Palo Seco 2 Palo Seco 3 Palo Seco 3 Palo Seco 4 Aguirre 1 Aguirre 2 ECO 1 ECO 2 ECO STEAM  AES 1 AES 2  Peaking Units  Scheduled Outage Outage Extension  Month J F M A M J J A S O N  Aguirre C 1-1 Aguirre C 1-2 Aguirre C 1-2 Aguirre C 1-2 Aguirre C 1-3 Aguirre C 1-4 Aguirre C 1-4 Aguirre C 1-4 Aguirre C 2-1 Aguirre C 2-1 Aguirre C 2-2 Aguirre C 2-2 Aguirre C 2-2 Aguirre C 2-3 Aguirre C 2-4 Aguirre C 2-4 Aguirre C 2-4 Aguirre C 2-4 Aguirre C 2-5 Aguirre C 2-5 Aguirre C 2-5 Aguirre C 2-5 Aguirre C 2-6 Aguirre C 2-6 Aguirre C 2-7 Aguirre C

#### REFERENCED TERMS:

Peak Demand is the anticipated highest demand at a certain point of the day.

The Required Reserves are determined daily depending on the largest unit in the system.

Available Reserves represent the difference between the total electricity available from the generators and the current electricy demand from customers. Reserve levels can change throughout the day as the available electricity from the generators increases or decreases, or depending on the amount of electricity customers are using. Green indicates the Required Reserves will be met; red indicates the reserves will be below the Required Reserve level.

Reserves Shortfall are the difference between the Required Reserves and the Current Reserves.

Available Supply means the available electricity that will be generated by the generators. The Available Supply shown in the System Availability Graphs do not include Solar, Wind, or Landfill.

Availability Rate is calculated as Available Capacity / Nameplate Capacity, where Nameplate Capacity is the maximum output of a generator as designed by the manufacturer.

Limitations represent the reduction of electricity that can be generated by the generators. These Limitations are established by each generator.

 $Outages \, represent \, the \, reduction \, of \, electricity \, that \, can \, be \, generated \, by \, the \, generators \, due \, to \, the \, unavailability \, of \, a \, unit, \, or \, various \, units. \, These \, outages \, can \, be \, scheduled \, or \, unscheduled.$