# **DAILY GENERATION AVAILABILITY REPORT**

LUMA is not responsible for generation and is providing this report as part of service to our customers.

The report shows the availability generation as reported daily by each generator.


## 3/8/2025

#### **Projected System Availability and Reserves**

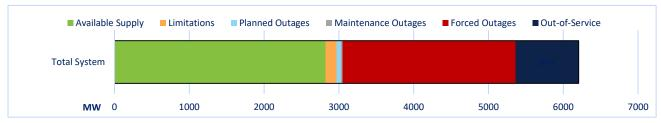




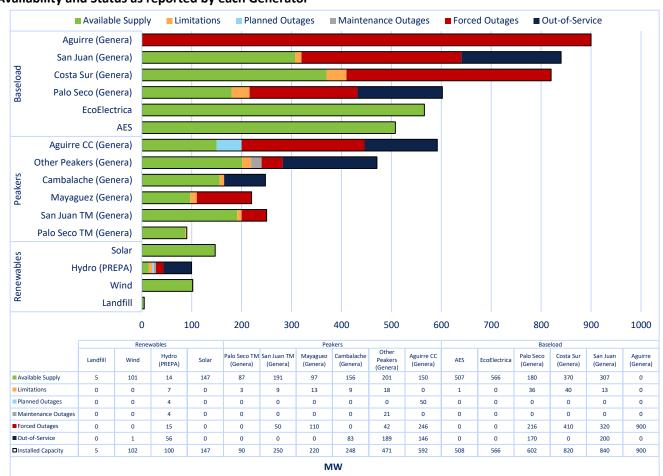




# **System Availability and Status**



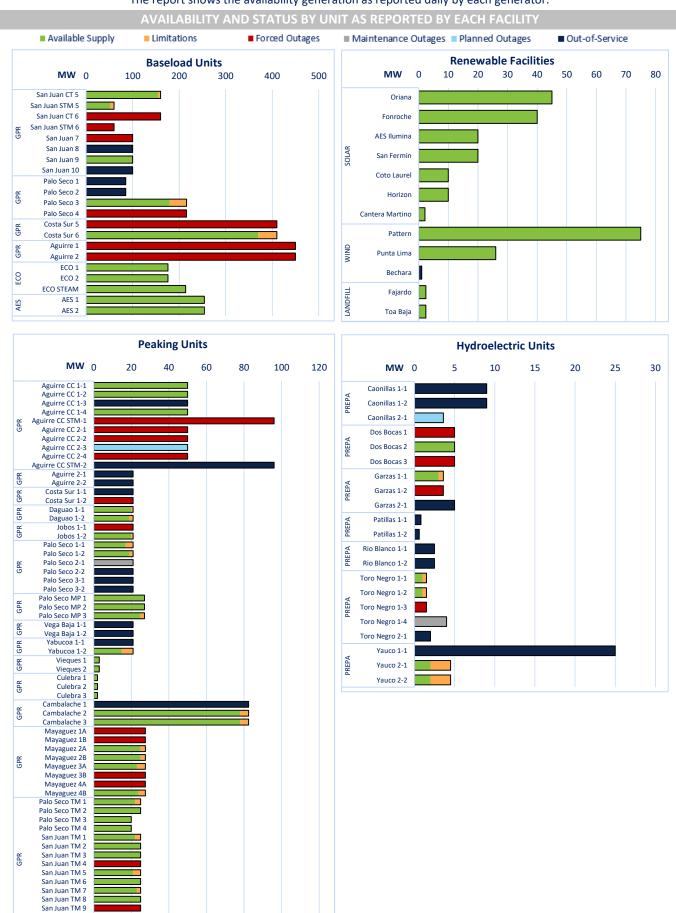
## Availability and Status as reported by each Generator



# **DAILY GENERATION AVAILABILITY REPORT**

LUMA is not responsible for generation and is providing this report as part of service to our customers.

The report shows the availability generation as reported daily by each generator.



San Juan TM 10

# **DAILY GENERATION AVAILABILITY REPORT**

LUMA is not responsible for generation and is providing this report as part of service to our customers.

The report shows the availability generation as reported daily by each generator.

#### PLANNED AND MAINTENANCE OUTAGES

					Bas	eload l	Jnits					
				Scl	heduled Out	age ■Oι	ıtage Exten	sion				
Month <sup>J</sup>	F	:	M	Α	M	J	J	Α	S	0	N	D
San Juan CT 5												
Aguirre 1												
Aguirre 2												
ECO 1												
ECO 2												
ECO STEAM												
AES 1												
AES 2	,											
Month	J	F	М	Scl A	heduled Outa M	age ■Ou		sion A		0	N	D
Aguirre CC 1-1							J		S	U		<i>D</i>
							J	, ·	S	0		
Aguirre CC 1-2									S			
Aguirre CC 1-3									S			
Aguirre CC 1-3 Aguirre CC 1-4									S			
Aguirre CC 1-3 Aguirre CC 1-4 Aguirre CC STM-1									S			
Aguirre CC 1-3 Aguirre CC 1-4 Aguirre CC STM-1 Aguirre CC 2-1									S			
Aguirre CC 1-3 Aguirre CC 1-4 Aguirre CC STM-1 Aguirre CC 2-1 Aguirre CC 2-2									S			
Aguirre CC 1-3 Aguirre CC 1-4 Aguirre CC STM-1 Aguirre CC 2-1 Aguirre CC 2-2 Aguirre CC 2-3									S			
Aguirre CC 1-3 Aguirre CC 1-4 Aguirre CC STM-1 Aguirre CC 2-1 Aguirre CC 2-2 Aguirre CC 2-3 Aguirre CC 2-4									S			
Aguirre CC 1-3 Aguirre CC 1-4 Aguirre CC STM-1 Aguirre CC 2-1 Aguirre CC 2-2 Aguirre CC 2-3 Aguirre CC 2-4 Aguirre CC STM-2									S			
Aguirre CC 1-3 Aguirre CC 1-4 Aguirre CC STM-1 Aguirre CC 2-1 Aguirre CC 2-2 Aguirre CC 2-3 Aguirre CC 2-4 Aguirre CC STM-2 Cambalache 1	_								\$			
Aguirre CC 1-3 Aguirre CC 1-4 Aguirre CC STM-1 Aguirre CC 2-1 Aguirre CC 2-2 Aguirre CC 2-3 Aguirre CC 2-4 Aguirre CC STM-2 Cambalache 1 Cambalache 2	_								\$			
Aguirre CC 1-3 Aguirre CC 1-4 Aguirre CC STM-1 Aguirre CC 2-1 Aguirre CC 2-2 Aguirre CC 2-3 Aguirre CC 2-4 Aguirre CC STM-2 Cambalache 1 Cambalache 3									\$			
Aguirre CC 1-3 Aguirre CC 1-4 Aguirre CC STM-1 Aguirre CC 2-1 Aguirre CC 2-2 Aguirre CC 2-3 Aguirre CC 2-4 Aguirre CC STM-2 Cambalache 1 Cambalache 2 Cambalache 3 Mayaguez 1A	_								\$			
Aguirre CC 1-3 Aguirre CC 1-4 Aguirre CC STM-1 Aguirre CC 2-1 Aguirre CC 2-2 Aguirre CC 2-3 Aguirre CC 2-4 Aguirre CC STM-2 Cambalache 1 Cambalache 3									\$			
Aguirre CC 1-3 Aguirre CC 1-4 Aguirre CC STM-1 Aguirre CC 2-1 Aguirre CC 2-2 Aguirre CC 2-3 Aguirre CC 2-4 Aguirre CC STM-2 Cambalache 1 Cambalache 2 Cambalache 3 Mayaguez 1A Mayaguez 1B Mayaguez 2A Mayaguez 2B	_								\$			
Aguirre CC 1-3 Aguirre CC 1-4 Aguirre CC STM-1 Aguirre CC 2-1 Aguirre CC 2-2 Aguirre CC 2-3 Aguirre CC 2-4 Aguirre CC 2-4 Cambalache 1 Cambalache 2 Cambalache 3 Mayaguez 1A Mayaguez 1B Mayaguez 2A Mayaguez 2B Mayaguez 3A									\$			
Aguirre CC 1-3 Aguirre CC 1-4 Aguirre CC STM-1 Aguirre CC 2-1 Aguirre CC 2-2 Aguirre CC 2-3 Aguirre CC 2-4 Aguirre CC 2-4 Aguirre CC STM-2 Cambalache 1 Cambalache 2 Cambalache 3 Mayaguez 1A Mayaguez 1A Mayaguez 2A Mayaguez 2B Mayaguez 3A Mayaguez 38									\$			
Aguirre CC 1-3 Aguirre CC 1-4 Aguirre CC STM-1 Aguirre CC 2-1 Aguirre CC 2-2 Aguirre CC 2-3 Aguirre CC 2-4 Aguirre CC 2-4 Cambalache 1 Cambalache 2 Cambalache 3 Mayaguez 1A Mayaguez 1B Mayaguez 2A Mayaguez 2B Mayaguez 3A									\$			
	San Juan CT 5 San Juan STM 5 San Juan STM 6 San Juan STM 6 San Juan 7 San Juan 7 San Juan 9 San Juan 10 Palo Seco 1 Palo Seco 2 Palo Seco 3 Palo Seco 4 Costa Sur 5 Costa Sur 6 Aguirre 1 Aguirre 2 ECO 1 ECO 2 ECO STEAM AES 1 AES 2	San Juan CT 5 San Juan STM 5 San Juan STM 6 San Juan STM 6 San Juan 7 San Juan 8 San Juan 10 Palo Seco 1 Palo Seco 2 Palo Seco 3 Palo Seco 4 Costa Sur 5 Costa Sur 6 Aguirre 1 Aguirre 2 ECO 1 ECO 2 ECO STEAM AES 1 AES 2	San Juan CT 5 San Juan STM 5 San Juan STM 6 San Juan STM 6 San Juan 7 San Juan 8 San Juan 10 Palo Seco 1 Palo Seco 2 Palo Seco 3 Palo Seco 4 Costa Sur 5 Costa Sur 6 Aguirre 1 Aguirre 2 ECO 1 ECO 2 ECO STEAM AES 1 AES 2	San Juan CT 5 San Juan STM 5 San Juan STM 6 San Juan STM 6 San Juan 7 San Juan 8 San Juan 10 Palo Seco 1 Palo Seco 2 Palo Seco 3 Palo Seco 4 Costa Sur 5 Costa Sur 6 Aguirre 1 Aguirre 2 ECO 1 ECO 2 ECO STEAM AES 1 AES 2	Month  San Juan CT 5 San Juan STM 5 San Juan CT 6 San Juan STM 6 San Juan 3 San Juan 7 San Juan 8 San Juan 10 Palo Seco 1 Palo Seco 2 Palo Seco 3 Palo Seco 4 Costa Sur 5 Costa Sur 6 Aguirre 1 Aguirre 2 ECO 1 ECO 2 ECO STEAM AES 1 AES 2	Month  San Juan CT 5 San Juan STM 5 San Juan STM 6 San Juan 7 San Juan 8 San Juan 9 San Juan 10 Palo Seco 1 Palo Seco 2 Palo Seco 3 Palo Seco 4 Costa Sur 5 Costa Sur 6 Aguirre 1 Aguirre 2 ECO 1 ECO 2 ECO STEAM AES 1 AES 2  Pea	Month  San Juan CT 5 San Juan STM 5 San Juan STM 6 San Juan 7 San Juan 9 San Juan 9 San Juan 9 San Juan 10 Palo Seco 1 Palo Seco 2 Palo Seco 4 Costa Sur 5 Costa Sur 6 Aguirre 1 Aguirre 2 ECO 1 ECO 2 ECO STEAM AES 1 AES 2  Peaking Ui	Month  San Juan CT 5 San Juan STM 5 San Juan STM 6 San Juan STM 6 San Juan 9 San Juan 10 Palo Seco 1 Palo Seco 2 Palo Seco 3 Palo Seco 4 Costa Sur 5 Costa Sur 6 Aguirre 1 Aguirre 2 ECO 1 ECO 2 ECO STEAM  AES 1 AES 2  Peaking Units  Scheduled Outage Outage Exten	Month  J F M A M J J A  San Juan CT 5 San Juan STM 5 San Juan STM 6 San Juan STM 6 San Juan 8 San Juan 9 San Juan 10 Palo Seco 1 Palo Seco 2 Palo Seco 3 Palo Seco 4 Costa Sur 5 Costa Sur 6 Aguirre 1 Aguirre 2 ECO 1 ECO 2 ECO STEAM AES 1 AES 2  Peaking Units	Month  Mo	Month  F M A M J J A S O  San Juan CT 5 San Juan STM 5 San Juan STM 6 San Juan TM 6 San Juan 10 Palo Seco 1 Palo Seco 2 Palo Seco 3 Palo Seco 4 Costa Sur 5 Costa Sur 6 Aguirre 1 Aguirre 2 ECO 1 ECO 2 ECO STEAM AES 1 AES 2  Peaking Units  Scheduled Outage Outage Extension	Month  San Juan CT 5 San Juan STM 5 San Juan STM 6 San Juan STM 6 San Juan B

#### **REFERENCED TERMS:**

Peak Demand is the anticipated highest demand at a certain point of the day.

The Required Reserves are determined daily depending on the largest unit in the system.

Available Reserves represent the difference between the total electricity available from the generators and the current electricy demand from customers. Reserve levels can change throughout the day as the available electricity from the generators increases or decreases, or depending on the amount of electricity customers are using. Green indicates the Required Reserves will be met; red indicates the reserves will be below the Required Reserve level.

Reserves Shortfall are the difference between the Required Reserves and the Current Reserves.

Available Supply means the available electricity that will be generated by the generators. The Available Supply shown in the System Availability Graphs do not include Solar, Wind, or Landfill.

Availability Rate is calculated as Available Capacity / Nameplate Capacity, where Nameplate Capacity is the maximum output of a generator as designed by the manufacturer.

Limitations represent the reduction of electricity that can be generated by the generators. These Limitations are established by each generator.

Outages represent the reduction of electricity that can be generated by the generators due to the unavailability of a unit, or various units. These outages can be scheduled or unscheduled.